DAILY COTTON REPORT

5 Jul 2024

- COTTON
- COCUDAKL
- KAPAS

Kedia Stock & Commodities Research Pvt. Ltd.



Research Advisory | White Labelling | Digital Marketing

DAILY COTTON UPDATE

5 Jul 2024

KEDIA ADVISORY

Cotton Complex

Commodity	Expiry	Open	High	Low	Close	% Change
COTTONCANDY	31-Jul-24	58500.00	58500.00	58390.00	58430.00	-0.49
	10 1 10 1	0.000.00	0.007.00	0.701.00	0.017.00	0.50
COCUDAKL	19-Jul-24	2,822.00	2,827.00	2,781.00	2,817.00	-0.53
COCUDAKL	20-Aug-24	2,931.00	2,933.00	2,892.00	2,922.00	-0.54
KAPAS	30-Apr-25	1,602.00	1,602.00	1,593.00	1,600.00	-0.28


International Rates


Commodity	Price	Open	High	Low	% Chg
US COTTON	72.36	72.69	73.10	72.32	-0.47
ZCE COTTON	14515.00	14495.00	14600.00	14470.00	-0.21
ZCE COTTON YARN	20030.00	20030.00	20030.00	20030.00	-0.42
USDINR	83.58	83.62	83.53	83.56	-0.02

Cotton prices settled down by 0.49% at 58,430 rupees per candy, primarily due to profit booking after previous gains. These earlier gains were driven by delays in cotton shipments from the US and Brazil, which boosted demand for Indian cotton from mills in neighboring countries. Additionally, a firm trend in cottonseed prices has supported natural fiber prices even as the kharif 2024 sowing season has commenced in southern states like Karnataka, Telangana, and Andhra Pradesh, following the onset of monsoon rains. There is an expectation that cotton acreage will increase in Telangana, where some chilli farmers may switch to cotton due to weak spice crop prices. Conversely, in North India, cotton acreage might drop by about 25% due to factors such as increased pest infestation in recent years and rising labor costs. The 2024/25 US cotton projections indicate higher beginning and ending stocks compared to the previous month, with projected production, domestic use, and exports remaining unchanged. The season average upland farm price has dropped by 4 cents from the May forecast to 70 cents per pound, following a decline in new-crop cotton futures. Globally, the 2024/25 cotton balance sheet shows increases in beginning stocks, production, and consumption, while world trade remains unchanged. Consequently, world ending stocks are projected to be 480,000 bales higher than in May, totaling 83.5 million. Technically, the market is experiencing long liquidation, with a drop in open interest by 0.54% to settle at 371, while prices decreased by 290 rupees. Currently, cotton candy has support at 58,380 rupees, with potential testing at 58,330 rupees if this support is breached. Resistance is likely at 58,490 rupees, with a move above this level potentially pushing prices to 58,550 rupees.

Disclaimer: http://bit.ly/2ziDavw







Spot Rates

Commodity	Location	Price	% Chg
29 mm Cotton	राजकोट	27,729.25	-0.23
29 mm Cotton	कादी	27,488.75	-0.86

Open Interest Snapshot

Commodity	Expiry	% Change	% Oi Change	Oi Status
COTTONCANDY	31-Jul-24	-0.49	-0.54	Long Liquidation

Technical Chart




SELL COTTONCANDY JUL @ 58600 SL 59000 TGT 58200-57800. MCX

Trading Levels							
Commodity	Expiry	Close	R2	R1	PP	S 1	S2
COTTONCANDY	31-Jul-24	58430.00	58550.00	58490.00	58440.00	58380.00	58330.00

Disclaimer: http://bit.ly/2ziDavw





Spot Rates

Commodity	Location	Price	% Chg
Cotton Seed Oilcake	आकोला	2,921.70	0.32
Cotton Seed Oilcake	कादी	2,994.55	-0.1

Open Interest Snapshot

Commodity	Expiry	% Change	% Oi Change	Oi Status
COCUDAKL	19-Jul-24	-0.53	-3.63	Long Liquidation
COCUDAKL	20-Aug-24	-0.54	1.64	Fresh Selling



SELL COCUDAKL JUL @ 2840 SL 2880 TGT 2770-2740. NCDEX

Trading Levels

Commodity	Expiry	Close	R2	R1	PP	S1	S2
COCUDAKL	19-Jul-24	2,817.00	2854.00	2808.00	2808.00	2789.00	2762.00
COCUDAKL	20-Aug-24	2,922.00	2957.00	2916.00	2916.00	2899.00	2875.00

Disclaimer: http://bit.ly/2ziDavw









Spot Rates

Commodity	Location	Price	% Chg
Kapas	राजकोट	1,502.75	0
Kapas	कादी	1,490.00	0.1

Open Interest Snapshot

Commodity	Expiry	% Change	% Oi Change	Oi Status
KAPAS	30-Apr-25	-0.28	2.18	Fresh Selling





SELL KAPAS APR @ 1610 SL 1625 TGT 1590-1580. NCDEX

Trading Levels

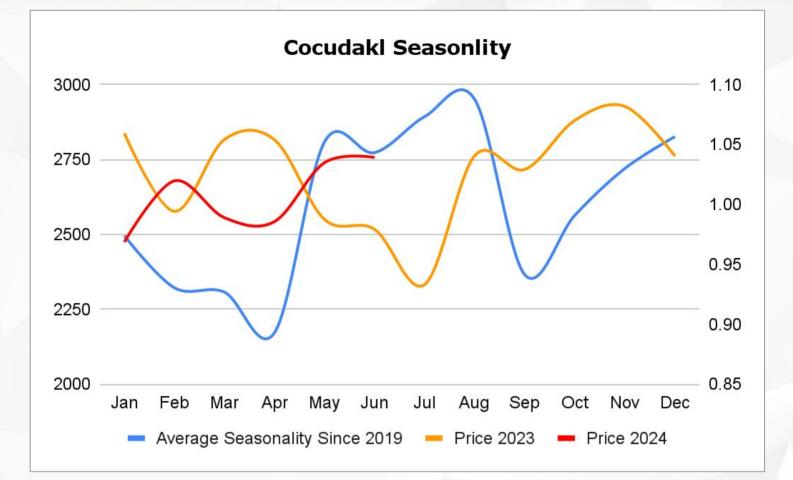
Commodity	Expiry	Close	R2	R1	РР	S 1	S2
KAPAS	30-Apr-25	1,600.00	1607.00	1603.00	1598.00	1594.00	1589.00

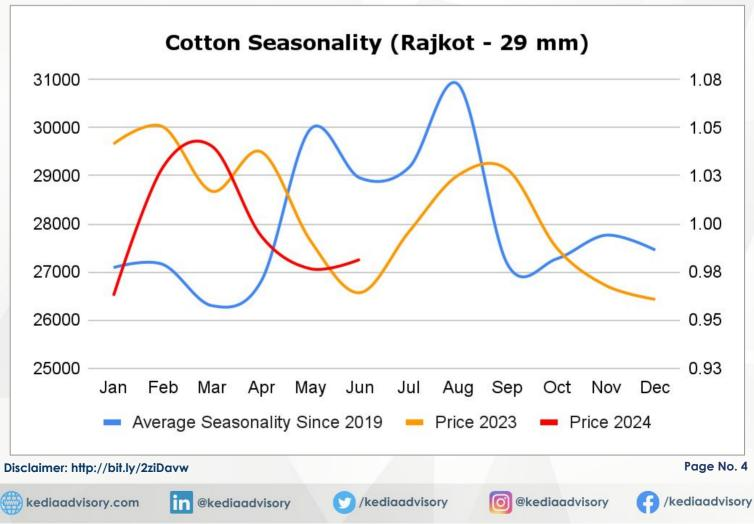




Seasonality 5 Jul 2024

KEDIA ADVISORY







DISCLAIMER

This Report is prepared and distributed by Kedia Stocks & Commodities Research Pvt Ltd. Our SEBI REGISTRATION NUMBER - INH000006156. for information purposes only. The recommendations, if any, made herein are expressions of views and/or opinions and should not be deemed or construed to be neither advice for the purpose of purchase or sale through KSCRPL nor any solicitation or offering of any investment /trading opportunity. These information/opinions/ views are not meant to serve as a professional investment guide for the readers. No action is solicited based upon the information provided herein. Recipients of this Report should rely on information/data arising out of their own investigations. Readers are advised to seek independent professional advice and arrive at an informed trading/investment decision before executing any trades or making any investments. This Report has been prepared on the basis of publicly available information, internally developed data and other sources believed by KSCRPL to be reliable. KSCRPL or its directors, employees, affiliates or representatives do not assume any responsibility for or warrant the accuracy, completeness, adequacy and reliability of such information/opinions/ views. While due care has been taken to ensure that the disclosures and opinions given are fair and reasonable, none of the directors, employees, affiliates or representatives of KSCRPL shall be liable for any direct, indirect, special, incidental, consequential, punitive or exemplary damages, including lost profits arising in any way whatsoever from the information/opinions/views contained in this Report. The possession, circulation and/or distribution of this Report may be restricted or regulated in certain jurisdictions by appropriate laws. No action has been or will be taken by KSCRPL in any jurisdiction (other than India), where any action for such purpose (s) is required. Accordingly, this Report shall not be possessed, circulated and/ or distributed in any such country or jurisdiction unless such action is in compliance with all applicable laws and regulations of such country or jurisdiction. KSCRPL requires such a recipient to inform himself about and to observe any restrictions at his own expense, without any liability to KSCRPL. Any dispute arising out of this Report shall be subject to the exclusive jurisdiction of the Courts in India.

KEDIA ADVISORY

KEDIA STOCKS & COMMODITIES RESEARCH PVT LTD

Mumbai, India SEBI REGISTRATION NUMBER - INH000006156 For more details, please contact: +91 93234 06035 / 96195 51022 Email: info@kediaadvisory.com

Regd.Off.: 1, 2, 3 & 4, 1st Floor, Tulip Bldg, Flower Valley Complex, Khadakpada Circle, Kalyan-(W), Mumbai-421301